



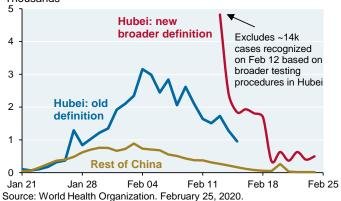


Topics: Coronavirus severity and global impacts

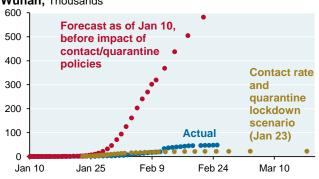
- While infection rates are slowing inside China, COVID-19 infections are now rising outside China
- Mortality rates are skewed heavily towards older individuals with pre-existing conditions
- Since the virus is lethal for people with compromised lung capacity, mortality rates outside China might be lower given China's combination of poor air quality and high smoking rates
- Global supply chains have been impacted given reliance on Chinese production for key intermediate goods, but the impact on the US should be manageable
- While there are reports of Chinese factories reopening, most activity indicators are still close to their post-lunar new year lows
- Markets are now pricing in large earnings declines from the virus in 2020; the hit to Chinese earnings may be even bigger that what's priced in, while the hit to US earnings might be smaller
- COVID-19 raises important questions about the right risk premia for holding Chinese financial assets

New infections in Wuhan/Hubei and the rest of China have fallen sharply, although new infections in Hubei are still running in the hundreds (it seems like Wuhan, in contrast to the rest of China, is being left to fend for itself). The second chart shows the evolution of actual Wuhan cases (in blue) compared to forecasts from York University epidemiologists in January. Their base case for COVID-19 at the time (red dots) was very high given an estimated maximum reproductive rate of 6.5 compared to 4.9 for SARS, and 2.0-2.8 for MERS in Riyadh. They published a second scenario that assumed severe quarantine/contact restrictions (gold dots). Actual results have been much closer to the latter, showing that these policies can "work".

New confirmed coronavirus cases per day in China Thousands



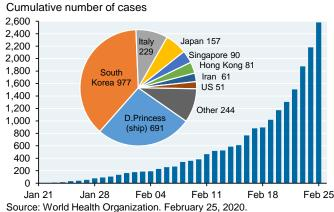
Actual vs forecast total reported coronavirus cases in Wuhan, Thousands



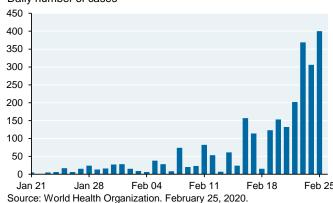
Source: "Transmission risk of 2019 n-Cov", Wu et al, York University Industrial and Applied Mathematics Depts. Feb 25, 2020.

However, markets are now reacting to the jump in cases outside China (mostly in S. Korea, Italy, Japan and Iran), as well to the 700 people infected on the Diamond Princess ship (out of 3700 total crew/passengers).

Coronavirus confirmed cases outside of China



Coronavirus confirmed cases per day outside of China Daily number of cases

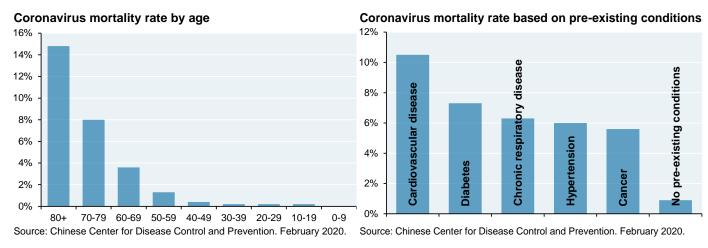






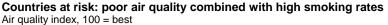


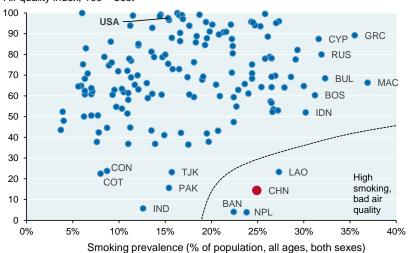
Economic and market reactions to pandemics are more a function of mortality than contagion per se. Here's the latest from China's Center for Disease Control. COVID-19 mortality rates have been drifting higher from 2.2% to 3.5% over the last month. That said, COVID-19 primarily affects older individuals with pre-existing conditions whose mortality rates are much higher than the average. Individuals below 50 and/or those with no pre-existing conditions have mortality rates well below 2% (almost 0% for people below the age of 40). As a percentage of hospitalized cases with a specific outcome (mortality or discharged/recovered), mortality rates are closer to 10%. For a comparison of COVID-19 mortality and contagion characteristics vs other diseases, see page 8.



When a virus either has a cure or palliative treatments that mitigate mortality, then quality of healthcare systems could have a large effect on cross-country mortality rates. But with COVID-19, that's not the case: there's no cure yet, and palliative care does not seem to have much of an impact on outcomes. In China, the median number of days for those who died from the disease was only 11-14 days.

What might play a bigger role: behavioral and environmental factors. COVID-19 is particularly lethal for people with compromised lung capacity. Here's where China has a problem: it has high smoking rates *and* terrible air quality (see chart). There are countries with high smoking rates but better air quality (Russia, Greece, Indonesia), and countries with poor air quality but low smoking rates. China, along with Nepal, Laos and Bangladesh, have both. If these factors do contribute to mortality rates for COVID-19, mortality rates outside China might be lower.





Source: Yale Environmental Health Index, Global Health Data Exchange, JPMAM. 2019.





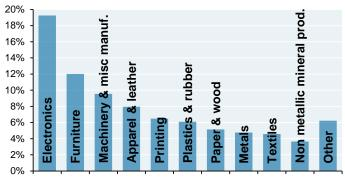


Economic impacts

While the US is reliant on Chinese supply chains, we need to be careful not to overstate this. The first chart shows the % of US intermediate goods inputs sourced from China by industry (i.e., China imports as a % of all imported and domestically sourced intermediate goods). Electronics, furniture, machinery and apparel are all impacted, but none of these reliance shares exceed 20%. Furthermore, manufacturing and wholesaling inventories are at high levels right now, which could help with supply chain disruptions. That may be one reason why the estimated economic impact of the virus on the US in the second chart is negligible. Exception: much tighter inventory levels in retailing and electronics. On a related China exposure note, the Asia-Pacific region represents 11% of S&P 500 revenue exposure, with roughly a third of that in China directly.

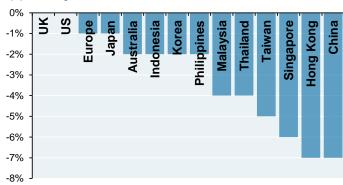
US reliance on China by industry

% of intermediate goods input reliance by sector



Source: BEA, J.P. Morgan Asset Management. 2018.

Coronavirus estimated impact on first quarter growth $q/q\ \%$ change, annualized



Source: Bridgewater Daily Observations. February 19, 2020.

US inventory to sales ratios



Source: BEA. Grey bars indicate recession. November 2019

US inventory to sales ratios



Source: BEA. Grey bars indicate recession. November 2019







Even so, global supply chains are highly disrupted right now and help explain why China's trading partners in Asia are expected to suffer larger economic damage than the US. Within China, we're tracking indicators that reflect the impact of the lockdown. Twenty days after the Chinese Lunar New Year was the low point for economic activity due to quarantines and travel bans. The latest readings show that economic activity has only picked up by a very small degree.

Change in suppliers' delivery times m/m change in index level **Fukushima** -3 disaster -2 -1 2 3 4 Longer 5 Financial crisis delivery time 6 7

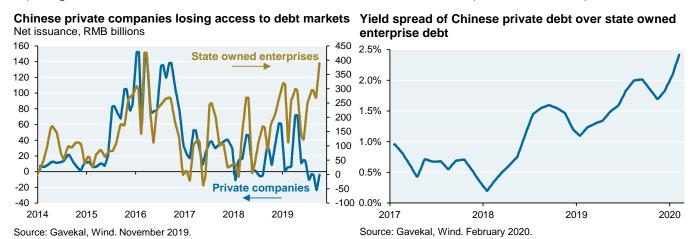
'02 '03 '04 '05 '06 '07 '08 '09 '10 '11 '12 '13 '14 '15 '16 '17 '18 '19 '20 Source: Markit, Jibun Bank. Average of Japan, Euro Area, UK, and US. February 2020.

High frequency Chinese economic indicators Indicated level as a % of historical average 100% ■20 days after Chinese New Year (2/14) Most recent level 80% 60% 40% 20% 0% Traffic Railway Coal Road/rail Transport Home Box office iams coal consum. travel deliveries passeng. revenues

Source: J.P. Moraan Emergina Markets Research. Goldman Sachs. Feb 24.

flows

China's corporate sector is going to take a big hit in Q1. Pre-virus, assuming nominal GDP growth of 7%, China's corporate sector was projected to generate net operating cash flow in Q1 of RMB 5.7trn. Instead, net cash flow could be as low as RMB 750 bn, even after accounting for the high degree of variable production and materials costs in many sectors¹. Most emergency government funding may end up benefitting state owned enterprises, and bond market investors may continue to prefer state issuers with implicit guarantees. In other words, the virus is another blow to the development of China's private sector.



4

¹ Gavekal Dragonomics, February 25, 2020.

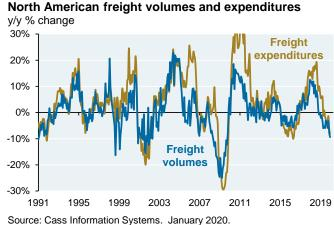


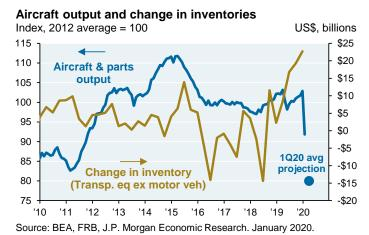




Despite our expectations of an eventual post-virus bounce in global activity, there are still weak signals worth paying attention to in the US: a large decline in job openings in the US (from high levels), declines in US freight measures and the negative impact of the Boeing 737 Max grounding. The latter is expected to hit first quarter growth now that aircraft inventory levels have been climbing and no one is buying. The other two (jobs and freight) are most likely lingering aftershocks from Trump's Trade War.







Historical

percentile

Current

4000/







Markets

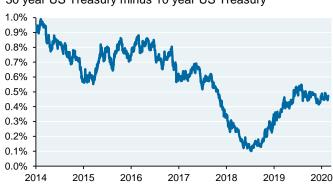
Some quick facts on the S&P 500 selloff: at -8.1%, it has been the second largest 4-day decline from an all-time high on record, and is equal to the median level of all 5%+ selloffs since 1927.

The magnitude of US and MSCI China declines over the last week appears to price in a full year earnings decline of 20%-25% in China, and 10%-15% in the US and Europe. My sense is that the earnings results may be worse than expected in China, and better in the US. Furthermore, large S&P 500 selloffs have historically been followed by a rebound within 6 months if there's no recession, which we do not expect given the strength of the US consumer. And for all the talk of collapsing interest rates, the spread between the 10 year and 30 year US Treasury is steepening, not inverting.

The most obvious comment to make is that markets were not set up for a massive global shock like COVID-19 given where financial assets were priced coming into the year. The table below shows the percentile of expensiveness for the S&P 500 across various metrics as of mid December. Almost all of them were at the very high end of the range, which is why we wrote about much lower return expectations in our 2020 Outlook even before the virus came along. Usually a year of very high market returns combined with weak profits growth (like 2019) is followed by a year when profits catch up to what's priced in, resulting in flattish markets; that's what we were expecting already.

S&P 500 valuation metric

Yield curve is steepening, not inverting 30 year US Treasury minus 10 year US Treasury



Source: Bloomberg. February 25, 2020.

Source: Bloomberg. February 25, 2020.

Source: Goldman Sachs Investment Researcherst, tax, depreciation, and amortization		•
Median metric		89th
S&P earnings yield - 10Y UST	362 bps	28th
Free cash flow yield	4.1%	53rd
Cash flow yield	7.2%	85th
Forward P/E	18.4x	88th
Cyclically adjusted P/E	27.8x	89th
Price / Book	3.6x	90th
Enterprise value / EBITDA	12.7x	93rd
Enterprise value / Sales	2.5x	99th
US market cap / GDP	199%	99th

S&P 500 index Index level 3,500 3,300 2,900 2,700 2,500 Mar '17 Sep '17 Mar '18 Sep '18 Mar '19 Sep '19 Mar '20









Another important issue regarding COVID-19 is that it comes at a time when **MSCI and Barclay's are** gradually increasing China's weight in global equity and fixed income index products. While foreign portfolio inflows into China are helping stabilize its capital account and offset whatever capital flight might be taking place, **COVID-19** raises important questions about the necessary risk premia for holding Chinese assets. The severity of the pandemic has reportedly been exacerbated by Chinese government repression of virus scientists last December for rumormongering, and who were compelled to sign a document admitting that they were "spreading lies" (some eventually died)².

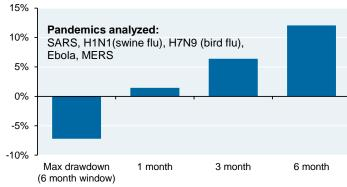
Eventually, COVID-19 may reach the US in much larger numbers, and if it does, equity markets may get hit again given what China has shown as the necessary steps to contain it (extreme quarantine measures and massive disruptions to economic activity). All things being equal, I would be tempted to see such a selloff as a buying opportunity. After all, in the history of pandemics, equity markets tend to decline sharply and then recover. This pattern also influences current economic forecasts of a sharp and temporary period of above-trend growth when COVID-19 eventually subsides.

What may be different this time: a front-runner candidate in one party who advocates a radical change in the structure of the US economy, combined with a prior Senate Majority Leader arguing for an end to the filibuster³, which would allow for a simple majority to pass major economy-wide legislation. I received some grief for our February 6th note on this, but his supporters cannot have it both ways: you cannot argue for radical changes across multiple sectors of the US economy without people like myself discussing the potential for a radical repricing of financial assets in response. In any case, we will discuss this in an *Eye* on the Market next week after Super Tuesday. The 2020 energy paper is finished but will have to wait.

Michael Cembalest JP Morgan Asset Management

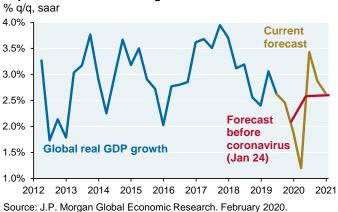
(see following page for COVID-19 charts vs other communicable diseases)

Average S&P 500 performance during and after start of pandemic outbreak, Total return %



Source: J.P. Morgan Asset Management. 2020.

Impact of coronavirus on global real GDP forecast



² See "How China's incompetence endangered the world", Foreign Policy Magazine (a subsidiary of the Washington Post), Feb 15, 2020; "Wuhan virus cover-up exposes a China built on lies", Foreign Policy Magazine, Feb 3, 2020; "Coronavirus and the Blindness of Authoritarianism", Atlantic Monthly, Feb 22,2020; and our December 4, 2019 Eye on the Market which included charts on China's remarkable economic transformation measured against an empirical assessment of the rights of the individual in China compared to all other countries in the world.

³ "The Filibuster Is Suffocating the Will of the American People", Harry Reid, NY Times, August 12, 2019.



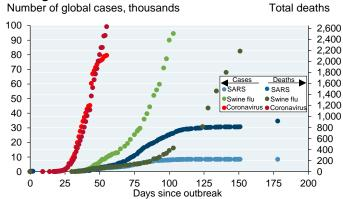




Appendix charts: COVID-19 in context

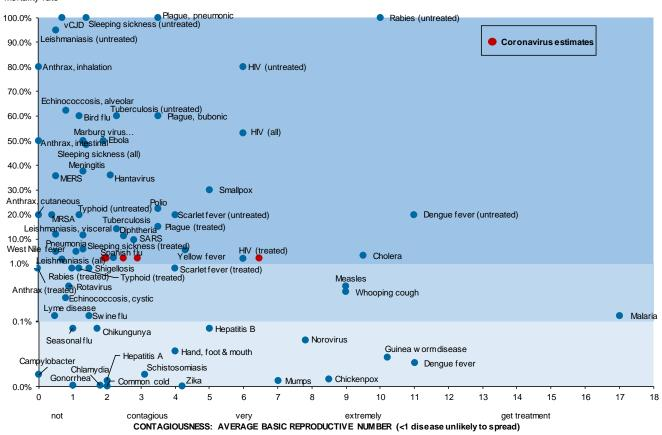
The first chart shows infection and mortality comparisons of COVID-19 to SARS and the Swine Flu, while the second chart takes a more comprehensive look vs a wider variety of communicable diseases. In the second chart, the mortality axis is not linear at the bottom in order to highlight differences in diseases with much lower mortality rates. As a reminder, preliminary estimates from the US CDC on the US flu season are as follows: 29 - 41 million illnesses, 280k-500k hospitalizations and 16,000 – 41,000 deaths.

Contagion from coronavirus vs SARS and swine flu



Source: Johns Hopkins University, J.P. Morgan. February 24, 2020.

Diseases by contagiousness (reproductive number) and mortality Mortality rate



Sources include: Food and Drug Administration, National Center for Biotechnology Information, Global Health Data Exchange, Cambridge, eMedicine, Chinese Center for Disease Control, World Health Organization, ScienceDirect, AABB. Coronavirus estimate sources: Imperial College London, Chinese University of Hong Kong, York University. 2020.







Purpose of This Material: This material is for information purposes only. The views, opinions, estimates and strategies expressed herein constitutes Michael Cembalest's judgment based on current market conditions and are subject to change without notice, and may differ from those expressed by other areas of J.P. Morgan. **This information in no way constitutes J.P. Morgan Research and should not be treated as such.**

GENERAL RISKS & CONSIDERATIONS

Any views, strategies or products discussed in this material may not be appropriate for all individuals and are subject to risks. **Investors may get back less than they invested, and past performance is not a reliable indicator of future results.** Asset allocation / diversification does not guarantee a profit or protect against loss. Nothing in this material should be relied upon in isolation for the purpose of making an investment decision. You are urged to consider carefully whether the services, products, asset classes (e.g. equities, fixed income, alternative investments, commodities, etc.) or strategies discussed are suitable to your needs. You must also consider the objectives, risks, charges, and expenses associated with an investment service, product or strategy prior to making an investment decision. For this and more complete information, including discussion of your goals/situation, contact your J.P. Morgan representative.

NON-RELIANCE

Certain information contained in this material is believed to be reliable; however, JPM does not represent or warrant its accuracy, reliability or completeness, or accept any liability for any loss or damage (whether direct or indirect) arising out of the use of all or any part of this material. No representation or warranty should be made with regard to any computations, graphs, tables, diagrams or commentary in this material, which are provided for illustration/reference purposes only. The views, opinions, estimates and strategies expressed in this material constitute our judgment based on current market conditions and are subject to change without notice. JPM assumes no duty to update any information in this material in the event that such information changes. Views, opinions, estimates and strategies expressed herein may differ from those expressed by other areas of JPM, views expressed for other purposes or in other contexts, and this material should not be regarded as a research report. Any projected results and risks are based solely on hypothetical examples cited, and actual results and risks will vary depending on specific circumstances. Forward-looking statements should not be considered as quarantees or predictions of future events.

Nothing in this document shall be construed as giving rise to any duty of care owed to, or advisory relationship with, you or any third party. Nothing in this document shall be regarded as an offer, solicitation, recommendation or advice (whether financial, accounting, legal, tax or other) given by J.P. Morgan and/or its officers or employees, irrespective of whether or not such communication was given at your request.

J.P. Morgan and its affiliates and employees do not provide tax, legal or accounting advice. You should consult your own tax, legal and accounting advisors before engaging in any financial transactions.

LEGAL ENTITY, BRAND & REGULATORY INFORMATION

In the **United States**, bank deposit accounts and related services, such as checking, savings and bank lending, are offered by **JPMorgan Chase Bank, N.A.** Member FDIC. **JPMorgan Chase Bank, N.A.** and its affiliates (collectively "JPMCB") offer investment products, which may include bank-managed investment accounts and custody, as part of its trust and fiduciary services. Other investment products and services, such as brokerage and advisory accounts, are offered through **J.P. Morgan Securities LLC** ("JPMS"), a member of FINRA and SIPC. Annuities are made available through Chase Insurance Agency, Inc. (CIA), a licensed insurance agency, doing business as Chase Insurance Agency Services, Inc. in Florida. JPMCB, JPMS and CIA are affiliated companies under the common control of JPMorgan Chase & Co. Products not available in all states.

In Luxembourg, this material is issued by J.P. Morgan Bank Luxembourg S.A. (JPMBL), with registered office at European Bank and Business Centre, 6 route de Treves, L-2633, Senningerberg, Luxembourg. R.C.S Luxembourg B10.958. Authorised and regulated by Commission de Surveillance du Secteur Financier (CSSF) and jointly supervised by the European Central Bank (ECB) and the CSSF. J.P. Morgan Bank Luxembourg S.A. is authorized as a credit institution in accordance with the Law of 5th April 1993. In the **United Kingdom**, this material is issued by J.P. Morgan Bank Luxembourg S.A- London Branch. Prior to Brexit, (Brexit meaning that the UK leaves the European Union under Article 50 of the Treaty on European Union, or, if later, loses its ability to passport financial services between the UK and the remainder of the EEA), J.P. Morgan Bank Luxembourg S.A- London Branch is subject to limited regulation by the Financial Conduct Authority and the Prudential Regulation Authority. Details about the extent of our regulation by the Financial Conduct Authority and the Prudential Regulation Authority are available from us on request. In the event of Brexit, in the UK, J.P. Morgan Bank Luxembourg S.A.- London Branch is authorised by the Prudential Regulation Authority, subject to regulation by the Financial Conduct Authority and limited regulation by the Prudential Regulation Authority. Details about the extent of our regulation by the Prudential Regulation Authority are available from us on request. In Spain, this material is distributed by J.P. Morgan Bank Luxembourg S.A., Sucursal en España, with registered office at Paseo de la Castellana, 31, 28046 Madrid, Spain. J.P. Morgan Bank Luxembourg S.A., Sucursal en España is registered under number 1516 within the administrative registry of the Bank of Spain and supervised by the Spanish Securities Market Commission (CNMV). In Germany, this material is distributed by J.P. Morgan Bank Luxembourg S.A., Frankfurt Branch, registered office at Taunustor 1 (TaunusTurm), 60310 Frankfurt, Germany, jointly supervised by the Commission de Surveillance du Secteur Financier (CSSF) and the European Central Bank (ECB), and in certain areas also supervised by the Bundesanstalt für Finanzdienstleistungsaufsicht (BaFin). In Italy, this material is distributed by J.P. Morgan Bank Luxembourg S.A- Milan Branch, registered office at Via Catena Adalberto 4, Milan 20121, Italy and regulated by Bank of Italy and the Commissione Nazionale per le Società e la Borsa (CONSOB). In the Netherlands, this material is distributed by J.P. Morgan Bank Luxembourg S.A., Amsterdam Branch, with registered office at World Trade Centre, Tower B, Strawinskylaan 1135, 1077 XX, Amsterdam, The Netherlands. J.P. Morgan Bank Luxembourg S.A., Amsterdam Branch is authorised and regulated by the Commission de Surveillance du Secteur Financier (CSSF) and jointly supervised by the European Central Bank (ECB) and the CSSF in Luxembourg; J.P. Morgan Bank Luxembourg S.A., Amsterdam Branch is also authorised and supervised by De Nederlandsche Bank (DNB) and the Autoriteit Financiële Markten (AFM) in the Netherlands. Registered with the Kamer van Koophandel as a branch of J.P. Morgan Bank Luxembourg S.A. under registration number 71651845. In Denmark, this material is distributed by J.P. Morgan Bank Luxembourg, Copenhagen Br, filial af J.P. Morgan Bank Luxembourg S.A. with registered office at Kalvebod Brygge 39-41, 1560 København V, Denmark. J.P. Morgan Bank Luxembourg, Copenhagen Br, filial af J.P. Morgan Bank Luxembourg S.A.is authorised and regulated by Commission de Surveillance du Secteur Financier (CSSF) and jointly supervised by the European Central Bank (ECB) and the CSSF. J.P. Morgan Bank Luxembourg, Copenhagen Br, filial af J.P. Morgan Bank Luxembourg S.A. is also subject to the supervision of Finanstilsynet (Danish FSA) and registered with Finanstilsynet as a branch of J.P. Morgan Bank Luxembourg S.A. under code 29009. In Sweden, this material is distributed by J.P. Morgan Bank Luxembourg S.A. -Stockholm Bankfilial, with registered office at Hamngatan 15, Stockholm, 11147, Sweden. J.P. Morgan Bank Luxembourg S.A. - Stockholm Bankfilial is authorised and regulated by Commission de Surveillance du Secteur Financier (CSSF) and jointly supervised by the European Central Bank (ECB) and the CSSF. J.P. Morgan Bank Luxembourg S.A., Stockholm Branch is also subject to the supervision of Finansinspektionen (Swedish FSA). Registered with Finansinspektionen as a branch of J.P. Morgan Bank Luxembourg S.A.. In France, this material is distributed by JPMorgan Chase Bank, N.A. ("JPMCB"), Paris branch, which is regulated by the French banking authorities Autorité de Contrôle Prudentiel et de Résolution and Autorité des Marchés Financiers. In Switzerland, this material is distributed by J.P. Morgan (Suisse) SA, which is regulated in Switzerland by the Swiss Financial Market Supervisory Authority (FINMA).







In Hong Kong, this material is distributed by JPMCB, Hong Kong branch. JPMCB, Hong Kong branch is regulated by the Hong Kong Monetary Authority and the Securities and Futures Commission of Hong Kong. In Hong Kong, we will cease to use your personal data for our marketing purposes without charge if you so request. In Singapore, this material is distributed by JPMCB, Singapore branch. JPMCB, Singapore branch is regulated by the Monetary Authority of Singapore. Dealing and advisory services and discretionary investment management services are provided to you by JPMCB, Hong Kong/Singapore branch (as notified to you). Banking and custody services are provided to you by JPMCB Singapore Branch. The contents of this document have not been reviewed by any regulatory authority in Hong Kong, Singapore or any other jurisdictions. This advertisement has not been reviewed by the Monetary Authority of Singapore. JPMorgan Chase Bank, N.A., a national banking association chartered under the laws of the United States, and as a body corporate, its shareholder's liability is limited.

JPMorgan Chase Bank, N.A. (JPMCBNA) (ABN 43 074 112 011/AFS Licence No: 238367) is regulated by the Australian Securities and Investment Commission and the Australian Prudential Regulation Authority. Material provided by JPMCBNA in Australia is to "wholesale clients" only. For the purposes of this paragraph the term "wholesale client" has the meaning given in section 761G of the Corporations Act 2001 (Cth). Please inform us if you are not a Wholesale Client now or if you cease to be a Wholesale Client at any time in the future.

JPMS is a registered foreign company (overseas) (ARBN 109293610) incorporated in Delaware, U.S.A. Under Australian financial services licensing requirements, carrying on a financial services business in Australia requires a financial service provider, such as J.P. Morgan Securities LLC (JPMS), to hold an Australian Financial Services Licence (AFSL), unless an exemption applies. JPMS is exempt from the requirement to hold an AFSL under the Corporations Act 2001 (Cth) (Act) in respect of financial services it provides to you, and is regulated by the SEC, FINRA and CFTC under US laws, which differ from Australian laws. Material provided by JPMS in Australia is to "wholesale clients" only. The information provided in this material is not intended to be, and must not be, distributed or passed on, directly or indirectly, to any other class of persons in Australia. For the purposes of this paragraph the term "wholesale client" has the meaning given in section 761G of the Act. Please inform us immediately if you are not a Wholesale Client now or if you cease to be a Wholesale Client at any time in the future. This material has not been prepared specifically for Australian investors. It:

- may contain references to dollar amounts which are not Australian dollars;
- may contain financial information which is not prepared in accordance with Australian law or practices;
- · may not address risks associated with investment in foreign currency denominated investments; and
- does not address Australian tax issues.

With respect to countries in **Latin America**, the distribution of this material may be restricted in certain jurisdictions. We may offer and/or sell to you securities or other financial instruments which may not be registered under, and are not the subject of a public offering under, the securities or other financial regulatory laws of your home country. Such securities or instruments are offered and/or sold to you on a private basis only. Any communication by us to you regarding such securities or instruments, including without limitation the delivery of a prospectus, term sheet or other offering document, is not intended by us as an offer to sell or a solicitation of an offer to buy any securities or instruments in any jurisdiction in which such an offer or a solicitation is unlawful. Furthermore, such securities or instruments may be subject to certain regulatory and/or contractual restrictions on subsequent transfer by you, and you are solely responsible for ascertaining and complying with such restrictions. To the extent this content makes reference to a fund, the Fund may not be publicly offered in any Latin American country, without previous registration of such fund's securities in compliance with the laws of the corresponding jurisdiction. Public offering of any security, including the shares of the Fund, without previous registration at Brazilian Securities and Exchange Commission—CVM is completely prohibited. Some products or services contained in the materials might not be currently provided by the Brazilian and Mexican platforms.

References to "J.P. Morgan" are to JPM, its subsidiaries and affiliates worldwide. "J.P. Morgan Private Bank" is the brand name for the private banking business conducted by JPM.

This material is intended for your personal use and should not be circulated to or used by any other person, or duplicated for non-personal use, without our permission. If you have any questions or no longer wish to receive these communications, please contact your J.P. Morgan representative.

© 2020 JPMorgan Chase & Co. All rights reserved.