

How Benchmark Minerals is enabling a new lithium price mechanism for the EV revolution

Benchmark World Tour 2018 - Seoul, Tokyo 10-14 September 2018

Simon Moores, Managing Director Benchmark Mineral Intelligence

The world's leading EV supply chain voice



Benchmark Mineral Intelligence is the world's leading voice and most trusted provider of independent price assessments

for the lithium ion battery and electric vehicle (EV) supply chain.

Benchmark is globally known for setting the lithium industry's reference price which is relied upon to negotiate contracts between actors in the industry, including lithium extraction operators, to cathode manufacturers, battery cell producers and automotive OEMs.

Benchmark's Lithium Price Assessments and analysis is also relied upon by the financial community to aid critical investments into the lithium ion supply chain.

The Company also produces regular price assessments on cobalt chemicals and graphite anode.

The EV and battery cell supply chain is the **Benchmark**'s sole focus and speciality.

In addition to and wholly separate from its Price Assessment Division, **Benchmark** also provides lithium forecasting and consultancy services that are relied upon by a wide range of customers from governments, electronics manufacturers, EV makers, battery cell producers, and lithium miners.

To complement its publishing activities, **Benchmark** has created the industry's leading platform to discuss the subject - *The Benchmark World Tour*. Starting in 2015, the annual series offers free investment and industry seminars, has grown to 15 cities in North America, Europe, Asia and Australia.

Benchmark also hosts an industry gathering for the lithium ion supply chain in October of each year. *Benchmark Minerals Week* consists of two main conferences, *Graphite & Anodes* and *Cathodes*, and is the world's meeting place to negotiate deals and network.

Benchmark's price data, insight, and understanding of the subject is unrivalled and culminated in being summoned to the US Senate to testify in 2017. In addition, **Benchmark** has been invited to give guest lectures at the University of Oxford and advise the UK Government.



World's leading price reporter for lithium ion battery raw materials



Price Assessments





Lithium Graphite Cobalt

Benchmark's lithium prices are now a proxy for EV demand





Source: Benchmark Minerals' Lithium Price Assessments. Email info@benchmarkminerals.com

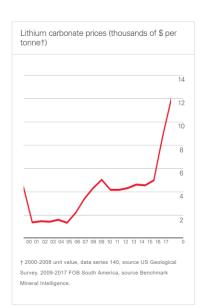
Big Oil publicly acknowledges lithium for the first time...

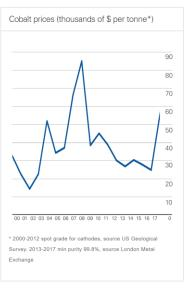


Statistical Review of World Energy

Key materials for the changing energy system







... citing Benchmark Minerals lithium price – the industry's reference price




North America (May)



Europe (June)



Asia & Australia (September)



Direct coverage from the Benchmark World Tour 2018 – H2 2018





Vanadium could have its "Elon Musk moment" as it advances towards powering 25 per cent of stationary battery storage by

That's the view of Benchmark Minerals Intelligence boss Simon Moores, who spoke at the battery metals research firm's conference in Perth on Monday.

Tesla Lands Lithium Supply Deal With Chinese Giant



Ganfeng Lithium Co. finds Tesla and LG Chem among its customers.

Bloomberg

Chinese Lithium Giant Agrees Three-Year Pact to Supply Tesla

Bloomberg News

September 21, 2018, 3:25 PM GMT+7

Deal by Ganfeng follows supplementary agreement with LG Chem

Shenzhen-listed producer plans initial offering in Hong Kong

LITHIUM Investing News

Simon Moores: We're in the Midst of a Global **Battery Arms Race**



Vanadium joins world's largest battery tech tour for first time

O April 20, 2018 News Ewen Hosie

Australian Vanadium is to join Benchmark Mineral Intelligence's Benchmark World Tour 2018, the first ompany to do so.

> /anadium managing director Vincent nenting on the inclusion, said that "lithium ion moment' [was] coming"






"In 2015, we declared that the battery mera factories were comine" said Benchmark managing director Mr Simon Moore

"In August 2018 there were 42 mega factories built or being built - up from three in 2015

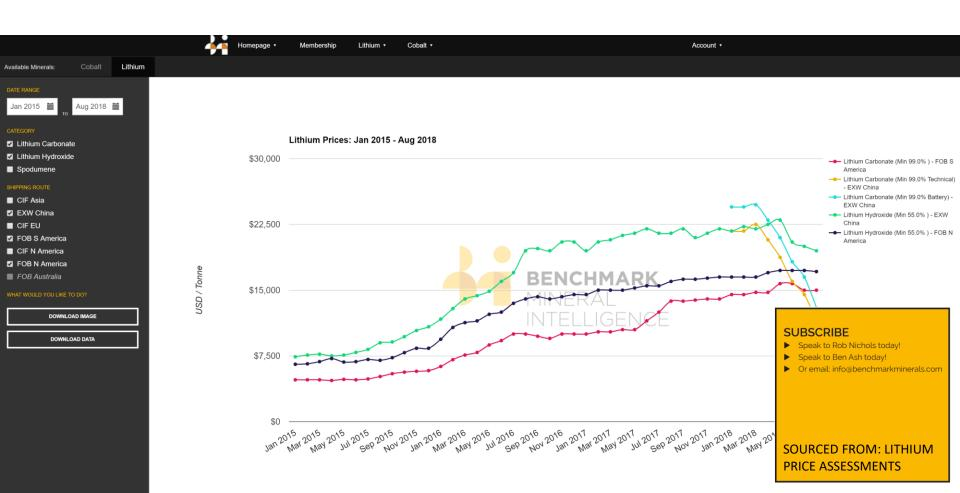


What is happening with the lithium price?



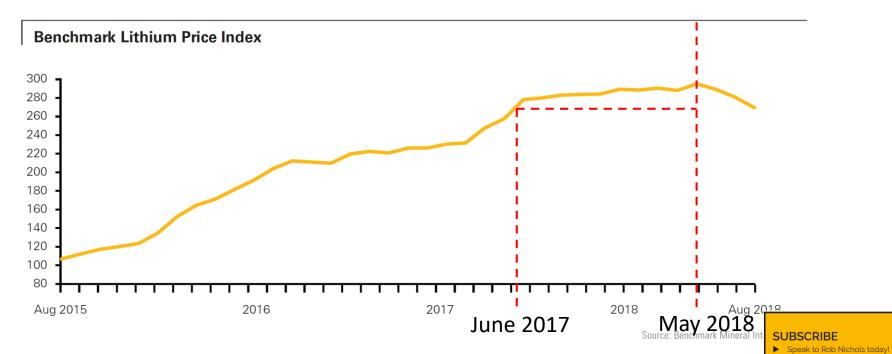
China Lithium Prices Down: Why?





Benchmark Minerals Lithium Price Index @ June 2017 levels





	1M	Y-O-Y	YTD	TODAY	LAST
LITHIUM INDEX	-4.1%	-3.2%	-6.9%	270.1	281.6

SOURCED FROM: LITHIUM PRICE ASSESSMENTS

Or email: info@benchmarkminerals.com

Speak to Ben Ash today!





China Lithium Prices Down: Why?







- New supply from Qinghai, China
 - Technical grade not battery grade
 - 2017: 15,000 tpa / 25-30,000 tpa
 - Not as easy to upgrade to battery grade
 - Low quality carbonate = feedstock for hydroxide
 - Supply from: Fozhao, Citic established producers
 - Major recent rain flood event may delay new volumes in H2
 - Demand for EV historically very soft in Q1/Q2 and very strong in Q3/Q4

Further reading: Lithium







PLIGHT OF THE PRA AND HOW BENCHMARK BECAME THE LITHIUM INDUSTRY'S REFERENCE PRICE

SINCE ITS INCEPTION IN 2014, THE RISE OF BENCHMARK MINERAL INTELLIGENCE AS THE LITHIUM INDUSTRY'S REFERENCE PRICE HAS BEEN THE IDEAL CASE STUDY FOR HOW THE COMMODITIES PUBLISHING INDUSTRY IS CHANGING.

<u>CLICK TO READ http://www.benchmarkminerals.com/plight-of-the-pra-and-how-benchmark-became-the-lithium-industrys-reference-price/</u>

Further reading: Lithium





<u>CLICK TO READ: http://www.benchmarkminerals.com/chinas-lithium-price-decline-is-not-the-full-picture-to-an-industry-surging/</u>

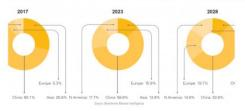


PICTURE TO AN INDUSTRY SURGING

© 20th August 2018 Lithium, Uncategorised Andy

<u>CLICK TO READ http://www.benchmarkminerals.com/teslas-gigafactory-to-be-worlds-biggest-battery-plant-but-china-will-dominate-electric-vehicle-lithium-ion-production-for-next-decade/</u>






TESLA'S GIGAFACTORY TO BE WORLD'S BIGGEST BATTERY PLANT, BUT CHINA WILL DOMINATE ELECTRIC VEHICLE LITHIUM ION PRODUCTION FOR NEXT DECADE

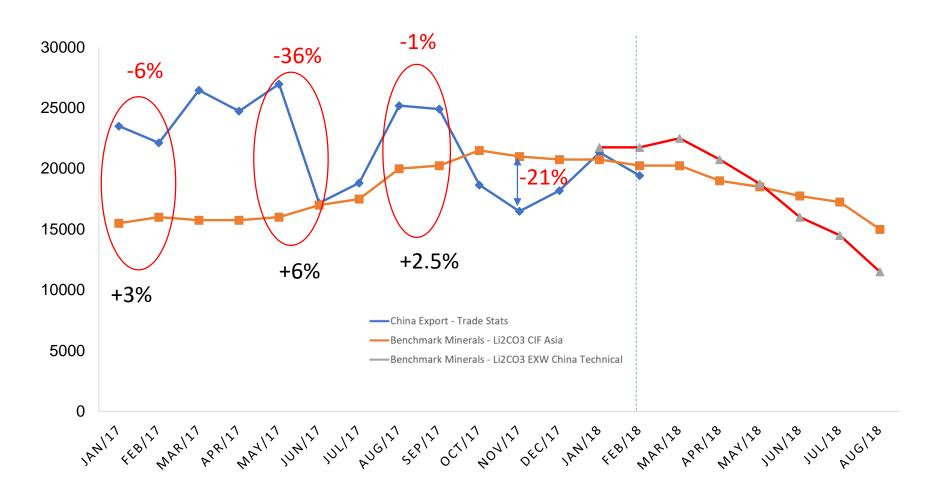


Why can't you trust trade statistics?



China trade stats is not the price to tie a contract to











How do we collect our lithium prices?

Our lithium prices are collect the same way the oil industry started

Developed by lithium experts for lithium ion supply chain





LITHIUM PRICE DATA



LITHIUM PRICE DATA



"Assessed" or Judged Internally each month

"What is the prevailing / fair price range for each grade?"









Audit trail



Evidence saved / logged

The World's Lithium Reference Price





What Lithium prices do we have?

1. Lithium Prices by Grade



SUBSCRIBE

Speak to Rob Nichols today! Speak to Ben Ash today!

Or email: info@benchmarkminerals.com

SOURCED FROM: LITHIUM PRICE ASSESSMENTS

If you need a specific trade route...

- Benchmark Minerals publishes 11 Lithium Prices / Grades
 - 6 Lithium Carbonate
 - 4 Lithium Hydroxide
 - 1 Spodumene

LITHIUM GRADES

Benchmark tracks 11 lithium chemical grades which reflect the bulk of traded material in the market. We categorise the grades primarily by end use/where it is consumed. These chemicals are:

LITHIUM CARBONATE

Lithium Carbonate, FOB South America Lithium Carbonate, CIF North America Lithium Carbonate, CIF Asia Lithium Carbonate, CIF Europe Lithium Carbonate, EXW China (Battery grade)

Lithium Carbonate, EXW China (Technical grade)

LITHIUM HYDROXIDE Lithium Hydroxide, FOB North America Lithium Hydroxide, CIF Asia Lithium Hydroxide, CIF Europe Lithium Hydroxide, EXW China

LITHIUM FEEDSTOCK Spodumene concentrate, FOB Australia

STANDARD SPECIFICATION:

LITHIUM CARBONATE	
Formula	Li ₂ CO ₃
Li ₂ CO ₃ content	Min 99.0%
Particle size	<40 μm
Common impurities	Na, K, Ca, Cl, SO ₄

STANDARD SPECIFICATION:

LITHIUM HYDROXIDE	
Formula	LiOH
LiOH content	Min 55.0%
Particle size	<40 μm
Common impurities	Na, K, Ca, Cl, SO ₄

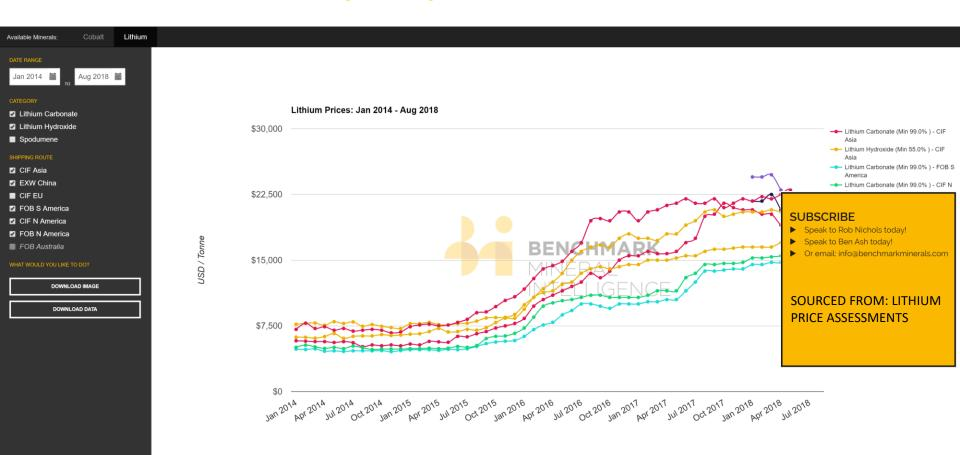
STANDARD SPECIFICATION:

Li ₂ 0
6%
< 75 μm
Al ₂ O ₃ , SiO ₂

1) Lithium Prices by Grade



You can lift these specific prices from our online database





2. Lithium Prices by Weighted Average



If you need just one Carbonate or Hydroxide Price...

LITHIUM CARBONATE (WEIGHTED AVERAGE)		
Current price	\$14,350	
Last price	\$15,563	
% change	-7.79%	

August 2018 Assessment

LITHUM HYDROXIDE (WEIGHTED AVERAGE)	
Current price	\$18,588
Last price	\$18,863
% change	-1.46%

SPODUMENE CONCENTRATE (6% Li20)	
Current price	890
Last price	915
% change	-2.73%

SUBSCRIBE

- ► Speak to Rob Nichols today!
- Speak to Ben Ash today!
- Or email: info@benchmarkminerals.com

SOURCED FROM: LITHIUM PRICE ASSESSMENTS



3. Lithium Prices by Index

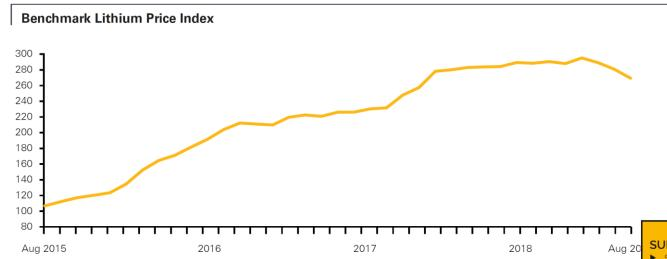
SUBSCRIBE

- ► Speak to Rob Nichols today!
- ► Speak to Ben Ash today!
- Or email: info@benchmarkminerals.com

SOURCED FROM: LITHIUM PRICE ASSESSMENTS



If you need to track price movements of all LCEs



1M Y-O-Y YTD TODAY LAST LITHIUM INDEX -4.1% -3.2% -6.9% 270.1 281.6

SUBSCRIBE

Source: Benchmark Mineral Inte

- Speak to Rob Nichols today!
- ► Speak to Ben Ash today!
- ▶ Or email: info@benchmarkminerals.com

SOURCED FROM: LITHIUM PRICE ASSESSMENTS

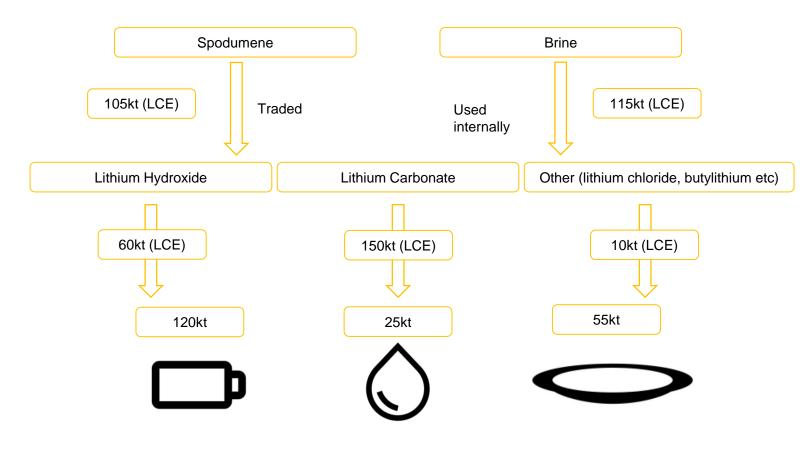
Lithium Volumes in 2017

Feedstock

Chemical

Application







Benchmark pricing is accepted and trusted by the lithium ion supply chain as the industry's <u>only</u> reference price

Who uses our prices?



The press:



WALL STREET JOURNAL The New Hork Times

Bloomberg QUARTZ Economist

Licensers:

Bloomberg Intelligence



THOMSON REUTERS

+ 1 Major Provider

Financial institutions:







The industry:







Working with companies across the supply chain to integrate our prices into industry contracts



How can you use our lithium prices in your contracts?



1. Direct Price Usage Per Grade:

Gives specific prices, region by region Good for: Specific contracts, short term deals (1 year)

Lithium Carbonate, EXW China, Battery Grade, 99.0%, August 2018: \$13,000

\$12,000 \$13,000 \$14,000 LOW MID POINT HIGH

Use any of the range

August to September 21%

Start at your own price point and tie to % up or down

LITHIUM INDEX



Indexing Average Global Average Movements:

Decreases volatility & gives global trend not regional Good for: Long term, multi-year contracts (3, 5, 10 years)

OR

Benchmark Lithium Price Index

-4.1%

Benchmark Lithium Price Index 300 260 240 220 200 180 160 140 120 100 2016 2017 2018 Aug 2015 Aug 2018 Source: Benchmark Mineral Intelligence 1M Y-0-Y **TODAY** LAST

-6.9%

270.1

281.6

-3.2%

Weighted Carbonate / Hydroxide Averages

LITHIUM CARBONATE (WEIGHTED AVERAGE)	
Current price	\$14,350
Last price	\$15,563
% change	-7.79%

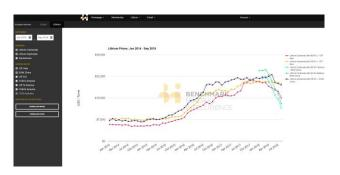
LITHUM HYDROXIDE (WEIGHTED AVERAGE)	
Current price	\$18,588
Last price	\$18,863
% change	-1.46%



There is <u>zero</u> additional cost to use our prices in contracts

Benchmark also offers free, impartial advice on contracts under NDA.

You just need to subscribe...

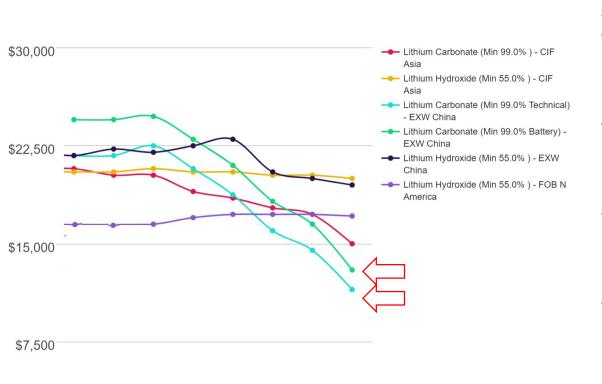




Lithium today: The ideal time to get deals done

Supply: Lithium price @ more reasonable levels



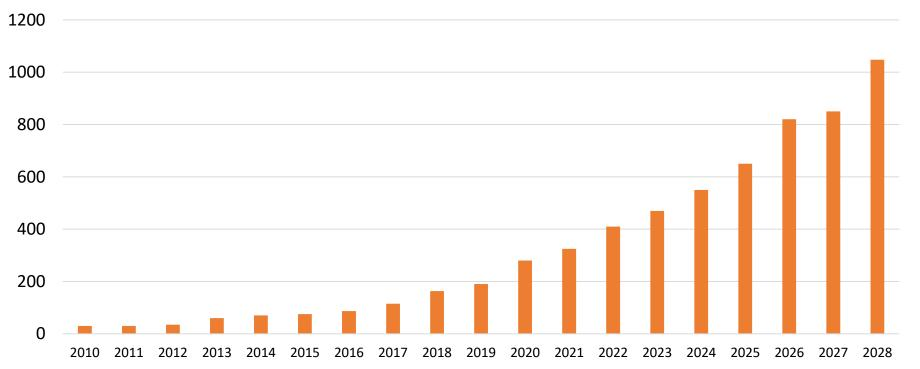


SUPPLY:

- Strong likelihood China carbonate prices will act as a drag on ROW in Q4
- Low Chinese carbonate prices will be used to renegotiate down spodumene prices for 2019
- New volumes from SQM / ALB in Chile in H2, extraction rates increased
- What is a fair lithium carbonate price? Many in China believe \$10-12/kg and hydroxide at \$12-14/kg
- Benchmark's belief: Carbonate \$11-14/kg and Hydroxide \$15-17/kg

Demand: Lithium ion battery capacity growth 2010 to 2028





- Major supply contracts agreed start in 2019 Ganfeng / LG Chem @ 47,600 (hydroxide)
- Rise of the lithium ion battery megafactories continues Caspar will explore
- Tesla alone will consume 26,000 tones lithium hydroxide @ Gigafactory in 2019
- 2019 still the year where true EV demand will not have yet hit the market time to do deals!



Benchmark Minerals is the world's lithium reference price



Newport Beach, California 22-25 October 2018

www.benchmarkminerals.com/events











